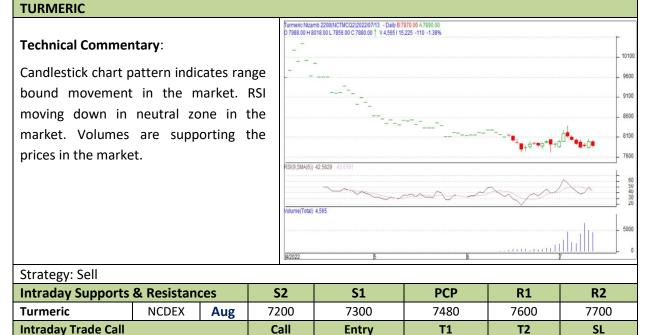


#### **Commodity: Turmeric**

**Contract: Aug** 

# **Exchange: NCDEX** Expiry: Aug 20<sup>th</sup> 2022



Below 7500

Do not carry forward the position until the next day.

Aug

Sell

NCDEX


## **Commodity: Coriander Contract: Aug**

### CORIANDER

Turmeric

Technical Commentary:

The Candlestick chart indicates prices correction from higher levels in the market. RSI moving up in overbought region in the market indicates prices may correct in the market. Volume are supporting the prices in the market.



7350

7700

7400



Strategy: Sell							
Intraday Supports & Resistances			S2	S1	PCP	R1	R2
Coriander	NCDEX	Aug	11300	11500	11660	11900	12000
Intraday Trade Call			Call	Entry	T1	T02	SL
Coriander	NCDEX	Aug	Sell	Below 11700	11600	11500	11800

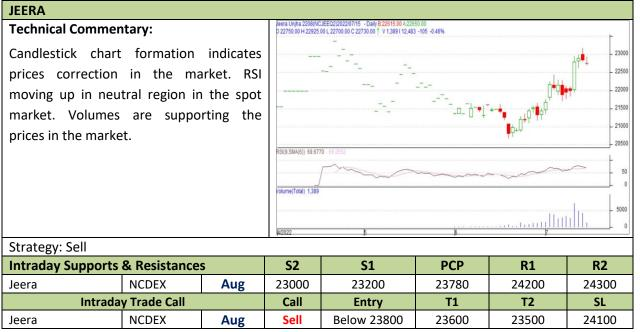
Do not carry forward the position until the next day



# Commodity: Jeera (Cumin Seed)

**Contract: Aug** 

### Exchange: NCDEX Expiry: Aug 18<sup>th</sup>, 2022



Do not carry forward the position until the next day

#### Disclaime

The information and opinions contained in the document have been compiled from sources believed to be reliable. The company does not warrant its accuracy, completeness and correctness. Use of data and information contained in this report is at your own risk. This document is not, and should not be construed as, an offer to sell or solicitation to buy any commodities. This document Jun not be reproduced, distributed or published, in whole or in part, by any recipient hereof for any purpose without prior permission from the Company. IASL and its affiliates and/or their officers, directors and employees Jun have positions in any commodities mentioned in this document (or in any related investment) and Jun from time to time add to or dispose of any such commodities (or investment). Please see the detailed disclaimer at http://www.agriwatch.com/Disclaimer.asp

© 2022 Indian Agribusiness Systems Ltd.